







NHS UTI Template - S1 Mobile working

SystmOne





Contents

Purpose	3
Adding the template to your favourites	4







Purpose

The purpose of this document is to support SystmOne Care Homes to setup of the UTI Template to send to your GP practice.

This guide goes through the adding of the template and the settings required for GP connect to function correctly.








Adding the template to your favourites

If the above template is not visible you will not be able to use the UTI Template. Below are the steps to do this.

1. Retrieve the residents record then got to Templates on the left side bar.



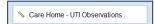
2. Click "More Templates" to the right.



3. Tick the favourite's button for the Care Home UTI Observations Template then click back.



4. The Template is now ready to use and will sit in under Templates. To use the templates click on the template as shown.

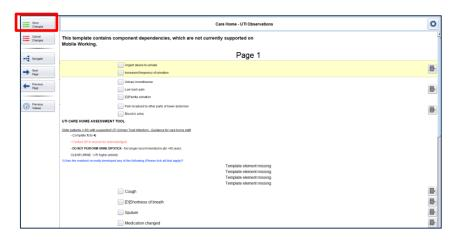








5. Complete the relevant fields the click save changes.



- 6. Once completed send a Task to the Gp to let them know you have completed the UTI Template.
- 7. Then click "Save" to save these changes on the record.

